



SPRINGDALES SCHOOL SUMMER HOLIDAY HOMEWORK

CLASS: NURSERY (2024-25)

General Instructions: -

- 1. The summer vacation is from 1st June to 14th July.
- 2. The school will reopen on 15th July'2024.
- 3. The hard copies of all the work / activities must be compiled and stored in the folder safely.
- 4. For any guidance / assistance you may contact the class teacher.

Use these sentences regularly:



- ♣ How are you? I'm good. Thank You.
- ♣ I am thirsty. Please give me water.
- ♣ Please, open / close my tiffin /bottle.
- ♣ I am hungry. Please give me food.

♣May I go to loo.

PERSONALITY DEVELOPMENT:

- **♣** To inculcate 'Life skills':
- Buttoning his / her shirt
- Laying the table for lunch/dinner
- Packing his / her school bag
- Eating on their own.
- Filling the water bottle
- ♣ To instill 'Social Skills':
- Greeting with a smile when someone comes to the house.
- Conversing with the visitors.
- Speaking politely and sharing with peers.
- Encourage 'Personal Hygiene'
- Brushing teeth twice a day.
- Combing hair regularly.
- Bathing everyday.
- Washing hands before and after meals.
- Trimming the nails and keeping them clean.
- * Sorting and Grouping:-Mix a number of things, such as beads, buttons, rajma etc. and ask the child to sort them according to the colour/size/items.

 Here are some activities that will help you spend time in a very enjoyable way
- 1. Paste the pictures of any 5 healthy food items on scrap book.
- 2. Make a collage of things that we use in summer on scrap book.

NOTE:D/P

Summer holiday homework has been given to your child. Kindly help your ward to complete the given holiday homework. Subject wise home work is mentioned below. Take a printout of the worksheets and follow the instructions. Please take care of the neatness of work.

SUBJECT: English

WRITTEN:

*Write capital letters from A to L. (3 times)

*What comes after from A to L.

*See the picture and write the first letter from A to L.

Text book page:79-81

ORAL

* Learn phonic sounds of A to L.

*Learn and speak about yourself using 3-4 sentences.

RHYMES

* Lollipop I have got.

*My family.

SUBJECT: Maths

WRITTEN:

* Write counting from 1-7(3 times)

*What comes after from (1-7).

*Count and write the correct number from (1-7).

*Match the same numbers from 1-7.

ORAL:

- * Learn counting from 1-10
- * Learn 2 shapes (circle and square)

SUBJECT: EVS

ORAL:

- *Learn the name of any 5 fruits.
- *Learn the name of any 5 colours.
- *Learn the name of any 5 family members.
- *Learn the name of any 5 parts of body.

SUBJECT: हिंदी

WRITTEN:

- *अक्षर अ,आ,उ,और ऊ तक।(5 बार लिखे)
- *चित्र देखकर अक्षर लिखे।(अ, आ,उ,और ऊ)
- * अक्षर से अक्षर को मिलाओ ।

मौखिक:

अ स ऊ तक कि कविताए पुस्तक से याद करे।

कविताः

- *सारी दुनिया गोल मटोल
- * बारिश आई छम-छम



SPRINGDALES SCHOOL

WORKSHEET (2024-2025)

Name:	Class: Nursery	Date:	Subject: EVS
Roll no:			





SPRINGDALES SCHOOL

WORKSHEET (2024-2025)


Name:	Class: Nursery	Date:	Subject: EVS

Date:	Date:	Date:
Date:	Date:	Date:

Į	
SP	RINGDALES


SPRINGDALES SCHOOL WORKSHEET (2024-2025) Name: Class: Nursery Date: Subject: English and ART Roll no:

Write the first letter of the picture and colour all the pictures.



		SPRINGDALES	SCHOOL		
SPRINGDALES Our Best Always	WORKSHEET (2024-2025)				
	Name:	Class: Nursery	Date:	Subject:Maths and EVS	
	Roll no:				

Count how many fruits and how many vegetables are there. Write the correct number in the given boxes.



	1
	一一一
•	
	RINGDALES

SPRINGDALES Our Best Always	SPRINGDALES SCHOOL				
	WORKSHEET (2024-2025)				
	Name:	Class: Nursery	Date:	Subject: Hindi	
	Roll no:				

चित्र का सही वर्ण को ढूंढ कर गोला बनाओ

9	आ	अ	ऊ	इ
	इ	ई	ऊ	ई
	उ	ऊ	ई	ई
	आ	उ	इ	उ
Y PE	ऊ	अ	ऊ	ई
	ऊ	अ	आ	अ

SPRINGDALES Our Best Always

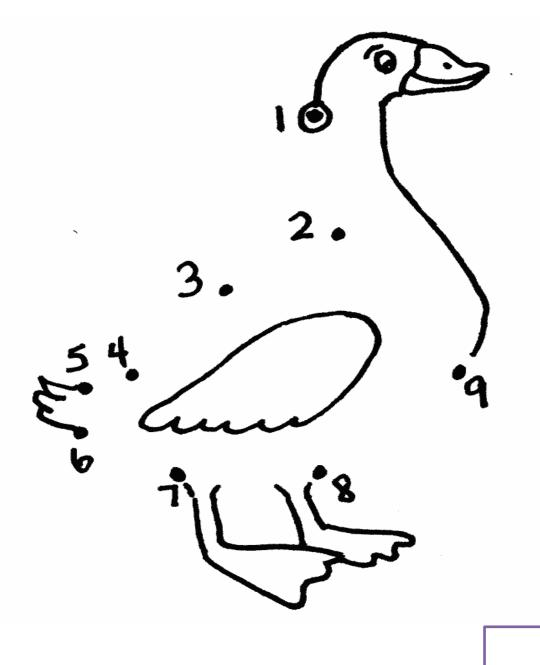
SPRINGDALES SCHOOL WORKSHEET (2024-2025) Name: Class: Nursery Date: Subject: Hindi Roll no:

सही वर्ण को चित्र से मिलाओ



	S	PRINGDALES SO	CHOOL		
SPRINGDALES Our Best Always	WORKSHEET (2024-2025)				
	Name:	Class: Nursery	Date:	Subject: Maths, EVS and English	
	Roll no:				

Join dots from 1-9 ,colour the image and write the first letter of the image.



ACTIVITIES:


Activity.1-

ENGLISH-Paste any two pictures related letter A on A4 sheet.

Activity:2

MATHS-Use your Creativity and make an object which is Square in shape and decorate it.

Such as:



Activity:3

EVS-Use your creativity and help your child to make any 1 Fruit of his/her choice on A4 size sheet & make him learn any 2 lines on it along with introduction.



Let your child watch any of the movie in the vacation.

